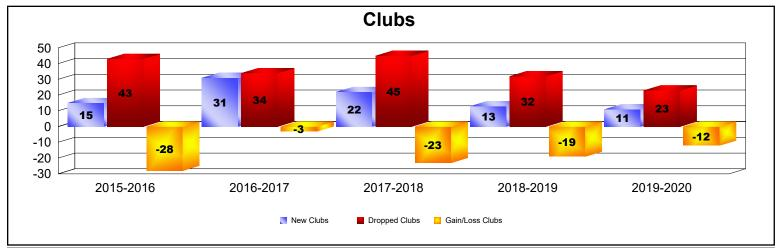
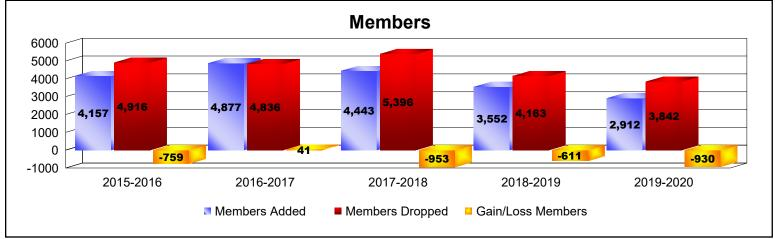
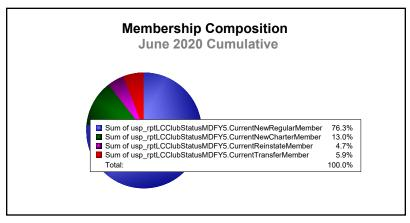
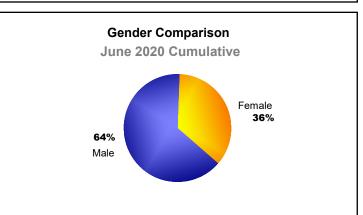
## **Multiple District 2**

Year	New Clubs	Dropped Clubs	Gain/ Loss Clubs	New Members	Charter Members	Reinstate Members	Transfer Members	Total Member Added	Total Members Dropped	Gain/ Loss Members
2015-2016	15	43	-28	3,297	503	170	187	4,157	4,916	-759
2016-2017	31	34	-3	3,621	878	199	179	4,877	4,836	41
2017-2018	22	45	-23	3,371	720	167	185	4,443	5,396	-953
2018-2019	13	32	-19	2,732	472	166	182	3,552	4,163	-611
2019-2020	11	23	-12	2,222	380	138	172	2,912	3,842	-930
Average	18	35	-17	3,049	591	168	181	3,988	4,631	-642









MBR0065 Page 1 of 1 9/9/2020 2:55:58AM